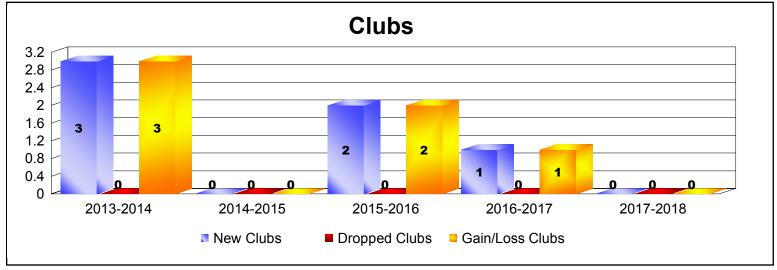
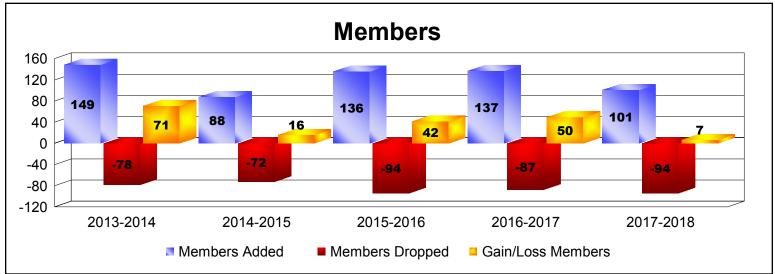
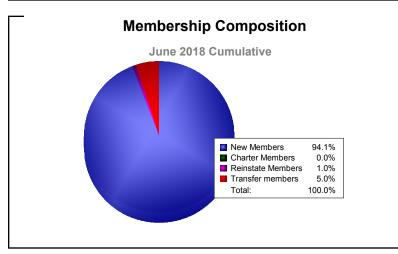
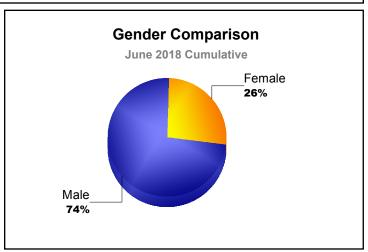
District 111NW As of June 2018 Cumulative

Year	New Clubs	Dropped Clubs	Gain/ Loss Clubs	New Members	Charter Members	Reinstate Members	Transfer Members	Total Member Added	Total Members Dropped	Gain/ Loss Members
2013-2014	3	0	3	81	62	0	6	149	-78	71
2014-2015	0	0	0	79	0	2	7	88	-72	16
2015-2016	2	0	2	86	44	0	6	136	-94	42
2016-2017	1	0	1	109	22	1	5	137	-87	50
2017-2018	0	0	0	95	0	1	5	101	-94	7
Average	1	0	1	90	26	1	6	122	-85	37









MBR0065 Page 1 of 1 8/27/2018 9:25:02AM